

Reserve Accumulation, Growth and Financial Crises

BSE Working Paper 1279 April 2021 (Revised: March 2022) Gianluca Benigno, Luca Fornaro, Martin Wolf*

bse.eu/research

Reserve Accumulation, Growth and Financial Crises

Gianluca Benigno, Luca Fornaro and Martin Wolf*

This draft: March 2022 First draft: April 2012

Abstract

We present a model that reproduces two salient facts characterizing the international monetary system: Fast growing emerging countries i) run current account surpluses, ii) accumulate international reserves and receive net private inflows. We study a two-sector, tradable and nontradable, small open economy. There is a growth externality in the tradable sector and agents have imperfect access to international financial markets. By accumulating foreign reserves, the government induces a real exchange rate depreciation and a reallocation of production towards the tradable sector that boosts growth. Financial frictions generate imperfect substitutability between private and public debt flows so that private agents do not perfectly offset the government policy. The possibility of using reserves to provide liquidity during crises amplifies the positive impact of reserve accumulation on growth. The optimal reserve management entails a fast rate of reserve accumulation, as well as higher growth and larger current account surpluses compared to the economy with no policy intervention.

JEL Codes: F31, F32, F41, F43.

Keywords: foreign reserve accumulation, gross capital flows, growth, financial crises, allocation puzzle, exchange rate undervaluation.

^{*}Gianluca Benigno: New York Fed and CEPR; gianluca.benigno@ny.frb.org. Luca Fornaro: CREI, Universitat Pompeu Fabra, Barcelona GSE and CEPR; lfornaro@crei.cat. Martin Wolf: University of St. Gallen and CEPR; martin.wolf@unisg.ch. We are grateful to Diego Bohorquez and Camilo Marchesini for excellent research assistance. We would like to thank Joshua Aizenman, Philippe Bacchetta, Pierpaolo Benigno, Javier Bianchi, Edouard Challe, Gong Cheng, David Cook, Fabrizio Coricelli, José De Gregorio, Pierre Olivier Gourinchas, Jean Imbs and Alwyn Young for useful comments. We also thank seminar participants at the London School of Economics, Università Bocconi, the Paris School of Economics, Università Cattolica del Sacro Cuore, the Heriot-Watt University, the National Bank of Serbia and the BIS and participants at the conference on Financial Stability at the Hong Kong University, the Aix-Marseille workshop on Open Macroeconomics, the conference on Exchange Rates and External Adjustment at the Swiss National Bank, the LBS conference on Developments in Macroeconomics and Finance, the IGC workshop on Fiscal and Monetary Policy, the 2012 Pacific Basin Research Conference at the FRBSF Center, the conference on International Capital Flows and Spillovers in a Post-Crisis World at the Bank of England, and the conference Financial Frictions: Implications and Policy Options for Emerging Economies at the Central Bank of Chile. Financial support from the ESRC Grant on the Macroeconomics of Capital Account Liberalization is acknowledged. Luca Fornaro acknowledges financial support from the European Research Council under the European Union's Horizon 2020 research and innovation program, Starting Grant (851896-KEYNESGROWTH) and the Spanish Ministry of Economy and Competitiveness, through the Severo Ochoa Programme for Centres of Excellence in R&D (SEV2015-0563 and CEX2019-000915-S), and from the Generalitat de Catalunya, through CERCA and SGR Programme (2017-SGR-1393).

1 Introduction

One of the most spectacular recent trends in the international monetary system is the considerable built up of foreign exchange reserves by emerging countries, in particular East Asian economies and China. As shown by Figure 1a, the average reserves-to-GDP ratio in developing countries more than doubled between 1980 and 2020, increasing from 8 to 21 percent.¹ The increase has been particularly marked in East Asia, where the average reserves-to-GDP ratio passed from 14 percent in 1980 to 52 percent in 2020.²

The large accumulation of foreign reserves is not just interesting in itself, but it also represents a key element for understanding the direction and allocation of international capital flows among developing economies. As noticed by Gourinchas and Jeanne (2013), while the neoclassical growth model would suggest that capital should be directed towards those economies that experience faster productivity growth, in the data we observe that faster growing economies are associated with lower net capital inflows (Figure 1b). Moreover, Alfaro et al. (2014) show that the positive correlation between current account surpluses and growth is purely driven by public flows, while private flows conform with the predictions of the neoclassical growth model. In fact, they find that the current account surpluses of fast growing economies are due to their policy of fast accumulation of international reserves (Figure 1c), while current account deficits in countries that experienced dismal growth performances are driven by inflows of foreign aid.

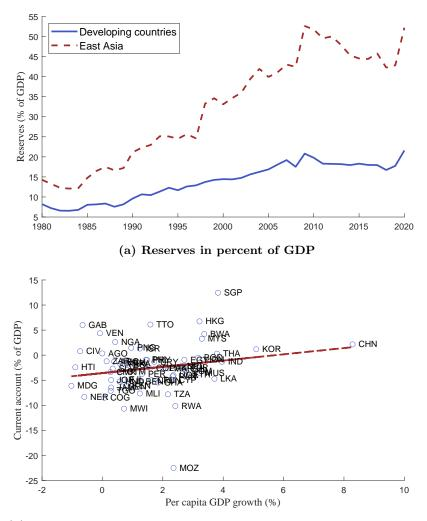
Our main objective in this paper is to provide a framework that explains the joint behavior of private and public capital flows in fast growing emerging economies. We study a two-sector, tradable and non-tradable, small open economy. There are two key elements. First, firms in the tradable sector absorb foreign knowledge by importing intermediate inputs. This mechanism provides the source of growth in our economy, but its benefits are not internalized by individual firms since knowledge can be used freely by all the firms in the economy. Second, private agents have limited access to international financial markets and the economy is exposed to the risk of sudden stops in capital inflows.

The combination of growth externalities and financial frictions provides a powerful incentive for the government to accumulate reserves. First, we show that during tranquil times the government can use reserve accumulation to exploit the knowledge spillovers in the tradable sector. In fact, an increase in foreign exchange reserves leads to a real currency depreciation and to a reallocation of production toward the tradable sector. This stimulates the use of imported inputs, the absorption of foreign knowledge and productivity growth.

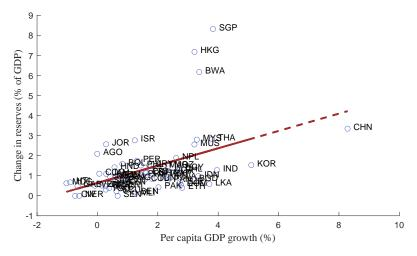
This mechanism is effective as long as there is imperfect substitutability between private and public flows. Indeed, in the neoclassical growth model the accumulation of international reserves would be offset by private capital inflows. Instead, in our framework the presence of financial

¹More specifically, the bulk of the growth in reserves occurred during the period 1980-2010. See Ghosh et al. (2012) for a discussion of the accumulation of reserves by developing countries over this period.

²Developing countries refer to a sample of 65 developing economies. East Asia refers to the unweighted average of China, Hong Kong, Indonesia, South Korea, Malaysia, Philippines, Singapore and Thailand. All the data are from the World Bank Development Indicators and from the International Financial Statistics.



(b) Average per capita GDP growth and average current account balances between 1980 and 2020



(c) Average per capita GDP growth and average reserve accumulation between 1980 and 2020 $\,$

Figure 1: Motivating facts. Notes: the sample is composed of 65 developing countries. East Asia refers to the unweighted average of China, Hong Kong, Indonesia, South Korea, Malaysia, Philippines, Singapore and Thailand. Data are from the World Bank Development Indicators and from the International Financial Statistics.

frictions limits the ability of private agents to accumulate debt in response to an increase in the stock of reserves by the government. Hence, while the economy as a whole runs a current account surplus and gathers foreign reserves, the private sector accumulates foreign liabilities, consistent with the empirical findings of Alfaro et al. (2014).

Second, we show that the presence of knowledge externalities provides an incentive for the government to use reserves during financial crises, in order to counteract the loss of access to private credit by firms in the tradable sector. Indeed, our framework reproduces the pattern of gross capital flows observed by Broner et al. (2013) in emerging markets. During financial crises both gross inflows, in the form of private credit, and gross outflows, in the form of reserve accumulation, decrease, since the government uses its stock of reserves to provide loans to firms that have lost access to foreign financing. Through this channel, reserve management positively affects growth by cushioning the impact of financial crises on output and productivity growth.

We then examine the normative implications of reserve accumulation. We first show that a social planner that is unconstrained in terms of policy tools would choose not to accumulate reserves but to rely on sectoral subsidies. We argue, similarly to what Korinek and Serven (2016) suggest, that in practice sectoral subsidies may conflict with WTO rules or other trade agreements. In this case, a policy of reserve accumulation can be used to circumvent these restrictions. We compute within a class of simple rules the optimal reserve policy and we find that, despite being a second-best policy tool, the welfare gains from optimal reserve management may be potentially significant. As an example, in an illustrative numerical exercise, we find that the gains from public intervention in capital flows for a country that is opening itself to international capital markets are in the order of a 1 percent permanent increase in consumption. Moreover, we find that the bulk of these welfare gains comes from the use of reserves during financial crises.³

The rest of the paper is structured as follows. We start by discussing our key assumptions and the related literature. Then, in section 2 we introduce the framework. Section 3 presents the social planning allocation and discusses the political barriers that may prevent a government from implementing the first best through sectoral subsidies. Section 4 provides intuition about the effect of reserve management. Section 5 presents the results of our policy experiment on financial liberalization and discusses the welfare gains from implementing the optimal reserve policy. Section 6 concludes.

Discussion of key elements. Our theory rests on two key elements: the existence of knowledge spillovers in the tradable sector and the limited and intermittent access to international credit markets. Here we discuss the empirical evidence that underpins these assumptions.

We study an economy that grows by absorbing foreign knowledge. The existence of international

 $^{^{3}}$ In a previous version of this work, we extend our baseline model to allow for inflows of foreign aid. We model foreign aid as public loans provided to the government by foreign institutions. We show that this extension also rationalizes the negative relationship between inflows of foreign aid and growth observed in low income countries (Rajan and Subramanian, 2011). In particular, inflows of foreign aid lead to an appreciated real exchange rate, less productive resources in the tradable sector and slower accumulation of knowledge and growth, in the spirit of the resource curse literature.

knowledge spillovers is well established in the literature on global growth. The foundations for the theoretical study of cross-country knowledge flows were laid down by Grossman and Helpman (1991), while Klenow and Rodriguez-Clare (2005) stress how a model of the world economy has to feature international knowledge spillovers in order to be consistent with the growth patterns observed in the data.

There is also a sizable literature emphasizing the role of trade in facilitating the transmission of knowledge across borders. The idea is that in order to have access to the international pool of knowledge a country has to import foreign products or export to foreign markets. We choose to focus on the transmission of knowledge through the imports of intermediate inputs because we feel that this is the channel for which more empirical evidence is available. Our starting point is the empirical analysis of Coe et al. (1997). They find that imports of capital goods and materials represent a key channel through which discoveries made in developed countries spill over to developing economies. Subsequent research, surveyed by Keller (2004), has confirmed the significant role of imports in the process of international knowledge diffusion. More recently, plant-level evidence on the positive impact of imports of intermediate goods on productivity has emerged. For instance, Amiti and Konings (2007) using Indonesian plant-level data find a positive effect on productivity from a decrease in tariffs on intermediate inputs.

Another line of research has tried to identify a positive effect on productivity from exporting. This may happen, for example, if exporting allows firms to become familiar with foreign technologies that increase their productivity, the so called learning-by-exporting effect. Isolating this effect is hard, because the most productive firms tend to self-select themselves into the export sector. Despite this difficulty, some firm-level evidence in support of learning-by-exporting effects has been find by Blalock and Gertler (2004), using Indonesian data, and by Park et al. (2010), who use data from Chinese firms. Importantly, our qualitative results would carry through in a model in which firms absorb foreign technology by exporting, rather than by importing intermediate inputs.⁴

In our model productivity growth through the absorption of foreign knowledge is present only in the tradable sector. We make this stark assumption to simplify the exposition, but our qualitative results would remain in a setting in which knowledge spillovers are stronger in the tradable sectors compared to the non-tradable ones. Rodrik (2008) provides some indirect evidence consistent with this assumption. He finds that real exchange rate depreciations stimulate growth in developing countries and that this effect is increasing in the size of the tradable sector. In addition, Rodrik (2013) considers cross-country convergence in productivity at the industry level and finds that this is restricted to the manufacturing sectors. This finding is consistent with the idea that international knowledge spillovers are confined to, or at least more intense in, the manufacturing sectors. Since manufacturing represents the bulk of the sectors producing tradable goods, Rodrik's finding lends support to our assumption that knowledge spillovers are more important in the tradable sectors.

⁴There is a long-standing tradition in the growth literature that emphasizes the role of learning-by-doing effects. This literature, that dates back to Arrow (1962), sees the accumulation of knowledge as a by product of the production process. Krugman (1987) and Young (1991) are early studies of learning-by-doing effects in open economy models. Our qualitative results would hold in a model in which learning-by-doing is the engine of growth, as long as learning-by-doing effects are stronger in the tradable sector and not fully internalized by firms.

Finally, in our model knowledge is a non-excludable good, and hence it can be used freely by any firm in the economy. We still lack a good empirical understanding of the extent to which knowledge can be appropriated by individual firms. However, it seems reasonable to assume that, at least partly, the knowledge accumulated inside a firm can spill over to other firms.⁵ For example, this may happen trough imitation or through the hiring of workers that embody the technical knowledge developed in a rival firm. Indeed, the assumption that knowledge is only partially excludable is a feature of the most influential endogenous growth frameworks, such as the models developed by Romer (1986), Romer (1990), Grossman and Helpman (1991) and Aghion and Howitt (1992). It is important to stress that, while we assume that knowledge is a completely non-excludable good, the mechanism that we describe would still hold in a framework in which knowledge is partially excludable.

We now turn to our assumptions about financial markets. We consider an economy that periodically sees its access to international credit markets curtailed. This assumption is meant to capture the sudden stop episodes, that is periods in which capital inflows are severely reduced, experienced by many emerging countries. These episodes are often associated with banking crises and deep recessions. In our model, sudden stops have a negative impact on production because they interfere with firms' ability to secure trade credit and hence to satisfy their demand for imported inputs. Mendoza (2010) shows that a model with this feature is able to capture the behavior of measured TFP around sudden stop episodes. Moreover, Mendoza and Yue (2012) provide empirical evidence on the fall in the use of imported inputs around crisis episodes culminating in a sovereign default. Our specification of financial frictions also allows us to capture the negative long run impact of crises on growth highlighted by the empirical analysis of Cerra and Saxena (2008).

During financial crises the government can use its stock of foreign exchange reserves to provide trade credit to firms, so as to help firms to overcome the loss of access to foreign financing. Central banks in emerging countries often use reserves to provide dollar loans to banks to avoid disruptions in trade credit during sudden stops. For instance, this was the case in Korea and Indonesia during the 1997 Asian Crisis and in Brazil in 2002-2003.⁶ More recently, several emerging countries used reserves to contain disruptions in trade credit following the 2008 financial crisis.⁷ More broadly, our model captures the positive impact of active reserve management on output during financial crises. Dominguez et al. (2012) show how emerging countries used their stock of reserves to mitigate the fall in output in the aftermath of the 2008 financial crisis.

 $^{{}^{5}}$ See Bloom et al. (2013) for empirical evidence showing the existence of substantial technology spillovers among US firms.

⁶Ronci and Wang (2006) describe central banks' interventions to finance trade credit during these episodes. In 1997, the Bank of Korea used 2.3 billion dollars from its stock of reserves to provide loans to banks to finance imports of raw materials and purchase export bills of exchange from exporters. In Indonesia the central bank deposited 1 billion dollars of its international reserves in 12 foreign banks as a guarantee to letters of credit issued by Indonesian banks for the financing of imports by export-oriented firms. Finally, in Brazil the central bank provided 1.8 billion dollars between August 2002 and early 2003 to banks to meet demand for export finance.

⁷See Chauffour and Farole (2009).

Related literature. This paper is related to several strands of the literature. Our framework provides a plausible explanation for the negative correlation between productivity growth and capital inflows in developing countries observed by Prasad et al. (2007), Gourinchas and Jeanne (2013) and Alfaro et al. (2014). Gourinchas and Jeanne (2013) and Alfaro et al. (2014). Gourinchas and Jeanne (2013) and Alfaro et al. (2014). Gourinchas and Jeanne (2013) and Alfaro et al. (2014) find that the current account surpluses observed in fast growing developing economies is driven by their policy of reserve accumulation and this motivates our focus on foreign exchange reserves. The central role of government intervention in shaping capital flows to developing countries relates our paper to the so-called "Bretton Woods 2" perspective on the international monetary system of Dooley et al. (2003), according to which the large accumulation of international reserves by the public sector in emerging economies is part of an export-led growth strategy. Our paper is also related to Rodrik (2008), who provides empirical evidence in favor of a causal link from real exchange rate undervaluation to growth.

From a theoretical perspective, our paper is connected to the growing literature providing formal models that reproduce the negative correlation between growth and capital inflows characterizing developing countries. Examples include Aghion et al. (2016), Angeletos and Panousi (2011), Broner and Ventura (2016) and Sandri (2014). These papers all focus on private capital flows, while in our model the negative correlation between growth and capital inflows is driven by reserve accumulation by the public sector. Aguiar and Amador (2011) provide a model in which public flows may generate a negative correlation between growth and capital inflows, but the mechanism that they emphasize is different from ours. In fact, in their model the government decreases its stock of foreign debt in order to credibly restrain from expropriating the return from private investment, thus stimulating investment and growth. In contrast, in our framework reserve accumulation by the public sector shifts productive resources toward the tradable sector in order to exploit the knowledge spillovers coming from the imports of foreign capital goods.

Our paper is also related to the literature examining the determinants of reserve accumulation in emerging markets. Aizenman and Lee (2007) and Korinek and Serven (2016) emphasize the link between reserve accumulation and growth externalities, while Durdu et al. (2009) and Jeanne and Rancière (2011) focus on the precautionary motive of holding international reserves. In Bianchi et al. (2018) reserves are used as a buffer against rollover risk. Bacchetta et al. (2013) suggest that the accumulation of foreign reserves can be used to supply saving instruments to domestic agents when domestic financial markets are imperfect and private agents have limited access to foreign credit. Our framework encompasses the first two approaches and differs critically from the existing literature in the modeling of public versus private capital flows.

2 Model

We consider an infinite-horizon small open economy. Time is discrete and indexed by t. The economy is populated by a large number of households and of firms. Firms are owned by the households and produce tradable and non-tradable consumption goods. Moreover, firms producing

the tradable good engage in financial transactions with foreign investors. There is also a government that manages foreign exchange reserves.

2.1 Households

The representative household derives utility from consumption and supplies inelastically one unit of labor each period. The household's lifetime expected utility is given by

$$E_0 \left[\sum_{t=0}^{\infty} \beta^t \frac{C_t^{1-\gamma}}{1-\gamma} \right]. \tag{1}$$

In this expression, $E_t[\cdot]$ is the expectation operator conditional on information available at time $t, \beta < 1$ is the subjective discount factor, $\gamma > 0$ is the coefficient of relative risk aversion and C_t denotes a composite consumption good. C_t is defined as a Cobb-Douglas aggregator of tradable C_t^T and non-tradable C_t^N consumption goods

$$C_t = \left(C_t^T\right)^{\omega} \left(C_t^N\right)^{1-\omega},\tag{2}$$

where $0 < \omega < 1$ denotes the share of expenditure in consumption that the household allocates to the tradable good.

Each period the household faces the following flow budget constraint

$$C_t^T + P_t^N C_t^N = W_t + \Pi_t^T + \Pi_t^N.$$
(3)

The budget constraint is expressed in units of the tradable good. The left-hand side represents the household's expenditure. We define P_t^N as the relative price of the non-tradable good in terms of the tradable good, so $C_t^T + P_t^N C_t^N$ is the household's consumption expenditure expressed in units of the tradable good. The right-hand side represents the income of the household. W_t denotes the household's labor income. Π_t^T and Π_t^N are the dividends that the household receives from firms operating respectively in the tradable and in the non-tradable sector. For simplicity, we have assumed that domestic households do not trade directly with foreign investors. As we will see below, households can access international financial markets indirectly through their ownership of firms.

Each period the representative household chooses C_t^T and C_t^N to maximize expected utility (1) subject to the budget constraint (3). The first order conditions are

$$\frac{\omega C_t^{1-\gamma}}{C_t^T} = \lambda_t \tag{4}$$

$$\frac{(1-\omega)C_t^{1-\gamma}}{C_t^N} = \lambda_t P_t^N,\tag{5}$$

where λ_t denotes the Lagrange multiplier on the budget constraint, or the household's marginal

utility of wealth. By combining (4) and (5), we obtain the standard intratemporal equilibrium condition that links the relative price of non-tradable goods to the marginal rate of substitution between tradable and non-tradable goods

$$P_t^N = \frac{1-\omega}{\omega} \frac{C_t^T}{C_t^N}.$$
(6)

According to this expression, P_t^N is increasing in C_t^T and decreasing in C_t^N . In what follows we will use P_t^N as a proxy for the real exchange rate.

2.2 Firms in the tradable sector

The tradable sector is meant to capture a modern sector characterized by dynamic productivity gains and open to financial transactions with foreign investors. Firms in the tradable sector produce using labor L_t^T , an imported intermediate input M_t and the stock of accumulated knowledge X_t , according to the production function

$$Y_t^T = \left(X_t L_t^T\right)^{\alpha_T} M_t^{1-\alpha_T},\tag{7}$$

where Y_t^T is the amount of tradable goods produced in period t and $0 < \alpha_T < 1$ is the labor share in gross output in the tradable sector. Knowledge is non-rival and can be freely used by firms producing tradable goods.

Firms in the tradable sector have access to international credit markets. First, they can trade in a non-contingent risk-free bond denominated in units of tradable goods that pays a fixed gross interest rate R. At the end of the period the representative firm distributes to the households the dividends

$$\Pi_t^T = Y_t^T - W_t L_t^T - P^M M_t - B_{t+1} + RB_t - T_t.$$
(8)

In this expression B_t denotes the firm's holding of foreign bonds at the start of period t. When $B_t < 0$ the firm is a borrower. W_t is the wage paid to workers in the tradable sector, P^M is the price of the imported input and T_t are lump-sum taxes paid to the government.⁸

Second, firms in the tradable sector are subject to a working capital constraint. A fraction ϕ of the intermediate inputs has to be paid at the beginning of the period and requires working capital financing. To finance their working capital, firms have access to intraperiod loan contracts. Under these contracts, the funds borrowed by firms at the start of the period have to be repaid at the end of the same period. We assume that the interest rate charged on intraperiod loans is equal to zero. The domestic government provides an amount D_t of working capital loans. The remaining part $\phi P^M M_t - D_t$ has to be covered using intraperiod loans from foreign investors.

In addition, we introduce financial frictions by assuming that at the end of the period each firm can choose to default on its debts toward international investors. In case of default international

⁸The assumption that taxes are paid by firms in the tradable sector, rather than by households, is made to simplify the exposition and it does not affect our results.

investors are able to collect an amount of tradable goods equal to $\kappa_t X_t$.⁹ To prevent defaults, international investors impose on domestic firms the borrowing constraint

$$\phi P^M M_t - D_t - RB_t \le \kappa_t X_t,\tag{9}$$

where κ_t measures the tightness of the borrowing constraint. On the left-hand side, we have the net liabilities of the firm at the beginning of period t. Notice that both the intertemporal loans and the loans used to finance the working capital expenses enter the constraint. We introduce credit shocks in the model by assuming that the parameter κ_t is stochastic. In what follows we refer to a financial crisis as a period in which the borrowing constraint (9) holds with equality. Moreover, in order to maintain intertemporal debt risk free, foreign investors impose the intertemporal borrowing constraint

$$-RB_{t+1} \le \min_t \{\kappa_{t+1} X_{t+1}\},\tag{10}$$

where $min_t \{\kappa_{t+1}X_{t+1}\}$ denotes the smallest possible realization of $\kappa_{t+1}X_{t+1}$ conditional on the information available at time t. These two borrowing constraints guarantee that the intertemporal debt taken by firms in period t is sufficiently small so that default never occurs in period t + 1.¹⁰

Each period the representative firm chooses L_t^T , M_t and B_{t+1} to maximize its expected stream of dividends discounted by the households' marginal utility of wealth

$$E_0\left[\sum_{t=0}^{\infty} \beta^t \lambda_t \Pi_t^T\right],\tag{11}$$

subject to the borrowing constraints (9) and (10). The optimality conditions are given by

$$\alpha_T Y_t^T = W_t L_t^T \tag{12}$$

$$(1 - \alpha_T)Y_t^T = P^M M_t \left(1 + \phi \frac{\mu_t}{\lambda_t}\right)$$
(13)

$$\lambda_t = \beta R E_t \left[\lambda_{t+1} + \mu_{t+1} \right] + \nu_t \tag{14}$$

$$\mu_t \left(\phi P^M M_t - D_t - R B_t - \kappa_t X_t \right) = 0, \quad \mu_t \ge 0, \tag{15}$$

$$\nu_t \left(-RB_{t+1} - \min_t \{ \kappa_{t+1} X_{t+1} \} \right) = 0, \quad \nu_t \ge 0, \tag{16}$$

where μ_t and ν_t denote respectively the multipliers on the borrowing constraints (9) and (10). Equation (12) represents the optimal demand for labor, which implies equality between the marginal product of labor and the wage. The optimal demand for imported inputs is given by equation (13).

⁹The presence of the term X_t in the borrowing constraint ensures the existence of a balanced growth path. One way to interpret this constraint is that firms' debt cannot exceed a fraction κ_t of their trend output. As we will see, in fact, X_t determines the trend growth rate of output of tradable goods. Alternatively, we could assume that investors can recover a fraction of the output produced by the firm. However, this alternative formulation would complicate the derivation of a numerical solution, without adding significant insights to our analysis.

¹⁰To see the role of constraint (10), consider that $\phi P^M M_{t+1} - D_{t+1} \ge 0$, since the loan given by the government to firms cannot be bigger than their working capital requirement. It follows that if (10) is violated in period t then there is a positive probability that constraint (9) will be violated in period t + 1, and so that firms will default.

When the borrowing constraint (9) is not binding ($\mu_t = 0$), the marginal product of the imported input is equated to its price. When the borrowing constraint (9) is binding ($\mu_t > 0$), firms are unable to purchase the desired amount of imported inputs. This shows up in the equation as an increase in the marginal cost of purchasing one unit of the imported input. Equation (14) is the modified Euler equation for the case in which international borrowing might be constrained. The expectation of a future binding borrowing constraint has an effect similar to an increase in the cost of intertemporal debt that induces agents to decrease their borrowing. Finally, equations (15) and (16) are the complementary slackness conditions for the borrowing constraints.

2.3 Knowledge accumulation

The stock of knowledge available to firms in the tradable sector evolves according to

$$X_{t+1} = \psi X_t + M_t^{\xi} X_t^{1-\xi}, \tag{17}$$

where $\psi \ge 0$ and $0 \le \xi \le 1$. This formulation captures the idea that imports of foreign capital goods represent an important transmission channel through which discoveries made in developed economies spill over to developing countries. As mentioned above, we assume that knowledge is a non-rival and non-excludable good. This, combined with the assumption of a large number of firms in the tradable sector, implies that firms do not internalize the impact of their actions on the evolution of the economy's stock of knowledge.

2.4 Firms in the non-tradable sector

The non-tradable sector represents a traditional sector with stagnant productivity, closed to financial transactions with foreign investors. The non-tradable good is produced using labor, according to the production function $Y_t^N = (L_t^N)^{\alpha_N}$. Y_t^N is the output of the non-tradable good, L_t^N is the amount of labor employed and $0 < \alpha_N < 1$ is the labor share in gross output in the non-tradable sector. ¹¹

The dividends distributed by firms in the non-tradable sector can be written as

$$\Pi_t^N = P_t^N Y_t^N - W_t L_t^N.$$
⁽¹⁸⁾

In this expression we have used the fact that in equilibrium firms in both sectors produce and that this requires equalization between the wages offered in the two sectors. Profit maximization implies

$$\alpha_N P_t^N L_t^{N\alpha_N - 1} = W_t. \tag{19}$$

This equation represents the optimal demand for labor from firms in the non-tradable sector. Similar to firms in the tradable sector, firms in the non-tradable sector equate the marginal product

¹¹To ensure constant returns to scale in the production of non-tradable goods, we can assume that production is carried out using labor and land according to a constant-returns-to-scale Cobb-Douglas aggregator. The production function in the main text obtains if the supply of land is fixed and normalized to one.

of labor to the wage rate.

2.5 Credit shocks

The only source of uncertainty in the model concerns κ_t , the parameter that governs the sum that foreign lenders can recover in case of default. Our aim is to model an economy in which tranquil times alternate with crises. The simplest way to capture this is to assume that κ_t can take two values, κ_H and κ_L with $\kappa_H > \kappa_L$. We will choose values for κ_H such that when $\kappa_t = \kappa_H$ the borrowing constraint (9) does not bind, while the value for κ_L will be such that when $\kappa_t = \kappa_L$ the borrowing constraint may bind, depending on B_t and on the actions of the government. As mentioned above, we refer to a period in which the borrowing constraint binds as a financial crisis. Moreover, denoting by ρ_i for i = H, L the probability that $\kappa_t = \kappa_i$ knowing that $\kappa_{t-1} = \kappa_i$, we will set $\rho_H > 0.5$ so that crises are rare events and $\rho_L > 1 - \rho_H$ so that crisis events have some persistence.

2.6 Government

The government collects taxes from firms in the tradable sector T_t , provides working capital loans D_t to firms and trades in foreign exchange reserves FX_t .¹²

In the spirit of Gertler and Karadi (2011), we assume that lending from the government entails some efficiency losses. Specifically, we assume that in order to lend to firms a sum equal to D_t , the government has to employ an amount of tradable goods equal to $D_t/(1-\theta)$, with $0 \le \theta \le 1$. Of this amount, D_t is repaid by firms to the government at the end of the period, while $D_t\theta/(1-\theta)$ is lost during the intervention. Hence, the higher θ is, the less efficient is the government in providing liquidity to firms.

We can then write the government budget constraint expressed in units of tradable goods as

$$FX_{t+1} = R^{FX}FX_t + T_t - D_t\frac{\theta}{1-\theta},$$
(20)

where R^{FX} is the gross interest rate paid on reserves. To capture some defining features of foreign exchange reserves, we assume that the interest rate paid on reserves is not greater than the interest rate charged on private loans ($R^{FX} \leq R$) and that the government cannot hold negative amounts of foreign reserves

$$FX_t \ge 0. \tag{21}$$

Moreover, the resources employed to provide working capital loans to firms at the start of the period cannot exceed the start of period holdings of foreign reserves

$$\frac{D_t}{1-\theta} \le R^{FX} F X_t. \tag{22}$$

¹²Since the government has access to lump sum taxes, in our framework financing the accumulation of reserves does not generate economic distortions. In a more realistic framework, reserve accumulation would be financed through seignorage revenue, with the associated distortions caused by a high inflation rate, or with other forms of distortionary taxation. This modification would reduce the accumulation of reserves in tranquil times.

To simplify the analysis, we restrict our attention to simple forms of intervention. In particular, we assume that to finance reserve accumulation the government levies a tax equal to a fraction χ of the output of tradable goods during tranquil times, while following a bad credit shock the government sets the tax to zero, that is

$$T_t = \begin{cases} \chi Y_t^T & \text{if } \kappa_t = \kappa_H \\ 0 & \text{if } \kappa_t = \kappa_L \end{cases}$$
(23)

where $0 \le \chi \le 1$. In addition, we assume that during crises the government provides loans to firms until they can finance the purchase of the unconstrained amount of imported inputs or until the size of the intervention exceeds a fraction χ^{WK} of the start-of-period stock of reserves. Formally, we assume that

$$D_t = \min\left(\phi P^M M_t^{unc} - RB_t - \kappa_t X_t, \quad \chi^{WK} (1-\theta) R^{FX} F X_t\right), \tag{24}$$

where $0 \leq \chi^{WK} \leq 1$. Since (10) implies that $-RB_t \leq \kappa_t X_t$, this expression implies that D_t cannot exceed firms' working capital requirement (i.e., that $D_t \leq \phi P^M M_t^{unc}$).

2.7 Market clearing and competitive equilibrium

Market clearing for the non-tradable good requires that the amount consumed is equal to the amount produced

$$C_t^N = \left(L_t^N\right)^{\alpha_N}.$$
(25)

Combining (25), with the households' budget constraint (3), the definitions of firms' profits in the tradable and non-tradable sectors (8) and (18), and the government budget constraint (20), we obtain the market clearing condition for the tradable good

$$C_t^T = Y_t^T - P^M M_t - B_{t+1} + RB_t - FX_{t+1} + R^{FX} FX_t - \frac{\theta}{1-\theta} D_t.$$
 (26)

Finally, equating the demand and supply of labor gives

$$L_t^T + L_t^N = 1. (27)$$

We are now ready to define a rational expectation equilibrium as a set of stochastic processes $\{C_t, C_t^T, C_t^N, P_t^N, \lambda_t, Y_t^T, L_t^T, L_t^N, M_t, B_{t+1}, \mu_t, \nu_t, W_t, X_{t+1}, FX_{t+1}, T_t, D_t\}_{t=0}^{\infty}$ satisfying (2), (4)-(7), (12)-(16), (19)-(20) and (23)-(27), given the exogenous process $\{\kappa_t\}_{t=0}^{\infty}$, the government policy $\{\chi, \chi^{WK}\}$ and initial conditions B_0, FX_0 and X_0 .

The model has a balanced growth path in which $C_t^T, Y_t^T, M_t, P_t^N, B_{t+1}$ and W_t all grow at the same rate as X_t . The real exchange rate grows at a positive rate in the balanced growth path because productivity in the tradable sector exhibits positive trend growth, while productivity in the non-tradable sector is fixed. This is the classic Balassa-Samuelson effect. Since also GDP_t =

 $Y_t^T - P^M M_t + P_t^N Y_t^N$ grows at the same rate as X_t , we will refer to the growth rate of the stock of knowledge as the growth rate of the economy.

2.8 Discussion: public and private capital flows

A novel feature of our framework is the distinction between public capital flows in the form of foreign reserves FX_t and private capital flows B_t . Before we move forward in the analysis, we want to emphasize the roots of the imperfect substitutability between the internationally traded private bond and foreign reserves.

The first difference is related to the fact that in our framework domestic agents have an imperfect access to international private capital markets. In fact, domestic agents are subject to occasionally binding borrowing constraints that limit their access to foreign credit. First, constraint (10) imposes a direct limit on the amount of intertemporal debt that private firms can take toward foreign investors. Second, the possibility of constraint (9) being binding in the future affects agents' behavior also when they are not constrained. In particular, a positive probability of hitting constraint (10) in the future limits the accumulation of private debt during periods in which access to foreign credit is plentiful. We also assume that foreign reserves provide a lower return compared to private bonds ($R^{FX} \leq R$). Moreover, similarly to what is also assumed in a first-generation currency crises model, reserves are subject to a lower bound ($FX_t \geq 0$) so that they can only be accumulated.

These features make the two assets imperfect substitutes. We note here that imperfect substitutability between B_t and FX_t would hold even if $R^{FX} = R$ as long as there is a possibility that the borrowing constraints that private agents face might be binding. This feature of the model creates the key difference with respect to the neoclassical growth model in which the accumulation of foreign reserves would be exactly offset one-for-one by private capital inflows. It also differs from the tradition in international finance as in Kouri (1981) and Branson and Henderson (1985) in which imperfect substitutability is exogenously assumed rather than arising endogenously. From our reading of the literature the distinction between the private and public nature of capital flows is novel and differs from existing contributions that identify the international reserves accumulated by the government with the economy's stock of net foreign assets.

Reassuringly, our model is consistent with the cyclical pattern of gross capital flows characterizing developing countries as described by Broner et al. (2013). In our framework tranquil times are periods of positive capital inflows, in the form of increases in private debt, as well as positive capital outflows, in the form of accumulation of official reserves. Conversely, during crises there is a retrenchment in gross capital flows. Capital inflows diminish as firms cut their stock of foreign debt, while capital outflows fall because the government employs its stock of reserves to mitigate the impact of the crisis. Because of these effects, in our model gross capital flows are procyclical, consistent with the findings of Broner et al. (2013).¹³

¹³Moreover, Broner et al. (2013) find that developing countries reduce their stock of official reserves during crises.

3 Social planner

Before considering the foreign reserve policy, we first characterize the social planner allocation. This is useful to build intuition about the source of inefficiency in the competitive equilibrium that creates scope for policy intervention.

The planner maximizes domestic households' utility (1), subject to the economy-wide resource constraints (25), (26) and (27), the borrowing constraint (9) and the two constraints on reserve management (21) and (22).¹⁴ Importantly, the social planner takes into account the effect that imported inputs have on the accumulation of knowledge, and so also the equation describing the evolution of the stock of knowledge (17) enters as a constraint in the planner's problem.

Appendix A provides a formal characterization of the social planning allocation. Here we notice that, as long as $R^{FX} < R$, the social planner chooses not to hold reserves, that is she sets $FX_{t+1} = 0$ for every t. ¹⁵ Intuitively, the social planner chooses not to hold reserves because they represent an inefficient saving vehicle compared to foreign bonds, as they pay a lower interest rate. This happens notwithstanding the fact that reserves can be used to provide liquidity during crises. To understand this result, notice that the working capital constraint is affected by the private net foreign asset position at the beginning of period t. Due to the lower interest rate paid on reserves compared to private bonds, the most efficient way from the social planner perspective to relax the constraint in period t is by reducing the net debt position in period t-1 (i.e. increasing B_t), rather than accumulating reserves and using them in the event of a crisis.

As showed in appendix A, the social planner allocation is characterized by the same equations as the competitive equilibrium in which $FX_{t+1} = D_t = 0$ is imposed in every period.¹⁶ The only difference is given by equation (13), the optimality condition that determines the choice of imported inputs. In fact, in the social planner allocation equation (13) is replaced by

$$P^{M}\left(1+\phi\frac{\mu_{t}^{SP}}{\lambda_{t}^{SP}}\right) = (1-\alpha_{T})\frac{Y_{t}^{T}}{M_{t}} + \underbrace{\beta\xi\left(\frac{X_{t}}{M_{t}}\right)^{1-\xi}E_{t}\left(\frac{\lambda_{t+1}^{SP}}{\lambda_{t}^{SP}}\left(\alpha_{T}\frac{Y_{t+1}^{T}}{X_{t+1}} + \kappa_{t+1}\frac{\mu_{t+1}^{SP}}{\lambda_{t+1}^{SP}}\right)\right)}_{\text{growth externality}},$$

where μ_t^{SP} is the Lagrange multiplier on the borrowing constraint (9) and λ_t^{SP} is the Lagrange multiplier on the resource constraint for tradable goods (26). The left-hand side of this expression represents the marginal cost of increasing the use of imported inputs, taking into account the impact of the borrowing constraint, captured by the term μ_t^{SP} . The first term on the right-hand side is the benefit from the increase in the output of tradable goods generated by an increase

 $^{^{14}}$ It is easy to check that the intertemporal borrowing constraint (10) is never binding in the planning allocation. If that constraint was binding, in fact, then there would be some states of the world in which the economy would not import any intermediate inputs and the production of tradable goods would be equal to zero. This cannot be optimal, given our assumptions about the production function.

¹⁵If $R^{FX} = R$ the planner may hold foreign reserves, but imposing $FX_{t+1} = 0$ for every t on her allocation does not prevent the planner from reaching the first best. See the appendix for the details.

¹⁶To be precise, if the economy starts with a positive amount of reserves $(FX_0 > 0)$ and it is hit by a bad credit shock during the first period $(\kappa_0 = \kappa_L)$ the planner may use the initial stock of reserves to finance working capital and D_0 may be positive. Even in this case, $FX_{t+1} = 0$ for any t and so $D_t = 0$ for any t > 0.

in the use of imported inputs. These two terms are equivalent to the ones that would arise in the competitive equilibrium allocation (13). The second term on the right-hand side is specific to the social planner problem and captures the benefits derived from the increase in the stock of knowledge implied by an increase in the use of imported inputs. Increasing the stock of knowledge is beneficial for two reasons. First, the social planner internalizes the fact that a higher usage of imported inputs today leads to higher knowledge and higher productivity tomorrow and thus to a higher amount of tradable goods produced in the future. Second, the social planner internalizes the fact that an increase in productivity tomorrow relaxes the borrowing constraint by increasing the sum that foreign investors can recover in case of default. These two effects imply that in every period the amount of imported inputs used is higher in the social planner allocation than in the competitive equilibrium without policy intervention. Because of this, the economy grows at a faster rate under the social planner allocation compared to the competitive equilibrium with no policy intervention.

It is possible to decentralize the social planner allocation in the competitive equilibrium by subsidizing the purchase of imported inputs at rate

$$\tau_t = \frac{\beta \xi}{P^M} \left(\frac{X_t}{M_t} \right)^{1-\xi} E_t \left(\frac{\lambda_{t+1}^{SP}}{\lambda_t^{SP}} \left(\alpha_T \frac{Y_{t+1}^T}{X_{t+1}} + \kappa_{t+1} \frac{\mu_{t+1}^{SP}}{\lambda_{t+1}^{SP}} \right) \right),$$

while financing the subsidy using lump-sum taxes. This subsidy scheme is able to restore the first best, but in practice this form of intervention might be politically hard to implement. For instance, a government might not be able to openly subsidize firms in the export sector due to the existence of trade agreements such as the WTO rules. In the next section we show how an appropriate management of foreign exchange reserves can serve as a second best policy to internalize the growth externalities in the tradable sector, without breaking the rules dictated by free trade agreements.

4 Reserve policy and growth

In this section we discuss the mechanisms through which a policy of reserve accumulation during tranquil times and liquidity provision during crisis times works. In particular we are interested in providing intuition on how foreign reserves can be used as a second best policy tool aimed at internalizing the growth externalities in the tradable sector.

We start by examining the impact of foreign reserve accumulation in states in which the borrowing constraint (9) is not binding, so that access to working capital loans is unrestricted. Combining equations (12), (13) and (19) and using $\mu_t = 0$, we obtain the demand for imported inputs, M_t , as a function of the real exchange rate, P_t^N

$$M_t = \left(\frac{1 - \alpha_T}{P^M}\right)^{\frac{1}{\alpha_T}} X_t \left[1 - \left(\frac{\alpha_N}{\alpha_T} \frac{P_t^N}{X_t} \left(\frac{P^M}{1 - \alpha_T}\right)^{\frac{1 - \alpha_T}{\alpha_T}}\right)^{\frac{1}{1 - \alpha_N}} \right]$$

When the real exchange rate appreciates $(P_t^N \text{ rises})$ the demand for imported inputs decreases. Intuitively, an increase in P_t^N , the relative price of non-tradable goods, increases the marginal product of labor in the non-tradable sector. This causes a shift of labor out of the tradable sector that decreases the productivity of the imported intermediate inputs and induces firms to reduce M_t . This suggests that in order to increase the use of imported inputs and the growth rate of the economy above their competitive equilibrium values, the government can implement policies that reduce P_t^N , that is to engineer a real exchange rate undervaluation.¹⁷

To understand the link between reserve accumulation and real exchange rate determination in tranquil times, we combine equations (6), (20) and (26) and use the fact that during tranquil times $D_t = 0$ to obtain

$$P_t^N = \frac{1 - \omega}{\omega} \frac{Y_t^T - P^M M_t - B_{t+1} + RB_t - FX_{t+1} + R^{FX} FX_t}{C_t^N}.$$

Holding everything else constant, this equation implies a negative relationship between P_t^N and FX_{t+1} . The intuition is simple: In order to accumulate foreign reserves the government needs to withdraw resources from the private sector. Since only tradable goods can be sold to foreigners in exchange for reserves, the government must appropriate tradable goods from the private sector.¹⁸ Private agents are then forced to reduce their consumption of tradable goods. This leads to a real exchange rate depreciation which in turns stimulates production in the tradable sector and imports of the intermediate good. Through this channel, a policy of accumulating reserves during tranquil times has the potential to increase the growth rate of the economy and to internalize, at least partly, the growth externalities present in the tradable sector.

Clearly, in general equilibrium a change in FX_{t+1} affects all the other endogenous variables. In particular private agents tend to offset the impact of the increase in foreign reserves on consumption by borrowing from abroad. Indeed, in a model in which private borrowing and reserves are perfect substitutes, the accumulation of FX_{t+1} would be counterbalanced by a corresponding decline in B_{t+1} . In our framework the imperfect substitutability between the two assets, and in particular that private debt is limited by the intertemporal constraint (10), prevents private agents from completely offsetting the actions of the government.

We now illustrate the general equilibrium implications of a policy of reserve accumulation during tranquil times by examining how the stochastic steady state of our economy varies when we change the value of χ , our proxy for the resources employed to accumulate reserves during tranquil times.¹⁹

The six panels of Figure 2 show the long-run mean values of the following variables: the growth

¹⁷We refer to a policy-induced real exchange rate undervaluation when the real exchange rate, net of the Balassa-Samuelson effect, is undervalued in the competitive equilibrium allocation with policy intervention compared to its value in the laissez-faire equilibrium.

¹⁸In our model, we can think of tradable goods as a proxy for the international currency.

¹⁹More precisely, for each value of χ we solved the model numerically. Then we drew a 10000 periods-long simulation, discarded the first 100 periods, and computed the long run average values of the variables of interest. In all the simulations we set $\chi^{WK} = 0$, details on the value of the other parameters are provided in section 5.1.

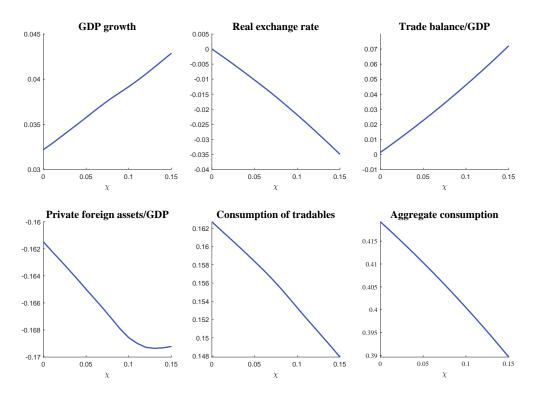


Figure 2: Impact of reserve accumulation. Notes: χ is the fraction of tradable output devoted to reserve accumulation during tranquil times. The real exchange rate, net of the Balassa-Samuelson effect, refers to the percentage change of P_t^N/X_t with respect to its value in absence of government intervention ($\chi = 0$). The trade balance is defined as $Y_t^T - P^M M_t - C_t^T$. The private (net) foreign assets-to-GDP ratio is defined as B_{t+1}/GDP_t . Consumption is normalized by the stock of knowledge. In all the simulations we set $\chi^{WK} = 0$, details on the value of the other parameters are provided in section 5.1.

rate of GDP, the percentage deviations of the real exchange rate from its value in the equilibrium with no policy intervention, the trade balance-to-GDP ratio, the private net foreign assets-to-GDP ratio, consumption of tradable goods and aggregate consumption as a function of χ , the fraction of tradable output devoted to reserve accumulation during tranquil times. The real exchange rate is normalized by the stock of knowledge to control for the Balassa-Samuelson effect. The same normalization is applied to consumption of tradable goods and to aggregate consumption.

As suggested by the partial equilibrium analysis, the growth rate of the economy is increasing in the amount of resources devoted to reserves accumulation during tranquil times. Stronger accumulation of foreign exchange reserves also produces a depreciation of the real exchange rate and an increase in the trade balance-to-GDP ratio. Both of these effects are driven by the fall in the consumption of tradable goods caused by the withdrawal of resources from private agents. The increase in the production of tradable goods implied by the real exchange rate depreciation also contributes to the improvement in the trade balance-to-GDP ratio.

Figure 2 shows that as the government increases the pace at which it accumulates foreign exchange reserves the private foreign debt-to-GDP ratio rises. As we mentioned above, this occurs as private agents partially offset the increase in public savings implied by faster reserve accumulation by decreasing private savings and hence by accumulating more foreign debt.²⁰

De-trended consumption of tradable goods and aggregate consumption are both decreasing in the rate of reserve accumulation. This highlights a key trade-off that determines the impact on welfare of government intervention. On the one hand, faster reserve accumulation induces higher growth and this has a positive effect on welfare. On the other hand, in order to accumulate foreign exchange reserves the government has to subtract resources that would otherwise be consumed, and this affects welfare negatively. The balance between these two effects determines whether reserve accumulation during tranquil times has a positive or negative impact on welfare, as we will document later.

We now turn to the impact of crisis-times interventions. During crisis times, the borrowing constraint (9) binds and the amount of imported inputs used in production is given by

$$M_t = \frac{X_t \kappa_L + RB_t + D_t}{\phi P^M}.$$

This equation makes clear that in order to increase the amount of imported inputs used by firms above its value in the equilibrium without intervention, the government has to provide working capital loans during crisis events (i.e. set $D_t > 0$). Hence, in the model the existence of growth externalities in the tradable sector, coupled with financial frictions, provides a justification for the use of reserves during crises.

Figure 3 compares the response to a negative credit shock for two different economies.²¹ The solid lines refer to an economy in which the government does not intervene during the crisis $(\chi^{WK} = 0)$. When the bad credit shock hits the economy in period 3, firms become borrowing constrained, they are forced to cut their imports of intermediate inputs and this negatively affects production of tradable goods and GDP. The real exchange rate depreciates because households have to cut their consumption of tradable goods and because labor flows toward the non-tradable sector, thus increasing the supply of non-tradable goods. Moreover, since credit shocks are persistent, households decrease their stock of inter-temporal foreign debt in order to self-insure against the increased risk of a future bad credit shock.

The dashed lines refer to the case in which the government uses its stock of reserves to provide working capital loans to firms in the tradable sector ($\chi^{WK} > 0$). When the bad credit shock hits the economy, the government starts drawing down its stock of reserves to finance the purchase of imported inputs. This mutes the impact of the credit shock on GDP and on the real exchange rate. In addition, the bad credit shock generates a milder decrease in foreign debt compared to

 $^{^{20}}$ For very high rates of reserve accumulation the private foreign debt-to-GDP ratio decreases with the growth rate of the stock of reserves. This happens because the positive impact of reserve accumulation on production and hence on GDP outweighs the growth in the stock of private debt.

²¹To construct this Figure, we simulated the economy with $\chi = 0.09$ and $\chi^{WK} = 1$ for 10000 periods, discarded the first 100 periods and then collected all the periods with a negative credit shock ($\kappa_t = \kappa_L$). We then constructed windows around each period t with a bad credit shock going from t-2 years before the shock to t+12 years after. We then collected the median path for κ_t and the median initial values for the state variables B_{t-2} and FX_{t-2} across all the windows. Finally, we fed this path for the credit shock and these initial conditions to the model without intervention during crises ($\chi^{WK} = 0$) and to the model with intervention ($\chi^{WK} = 1$).

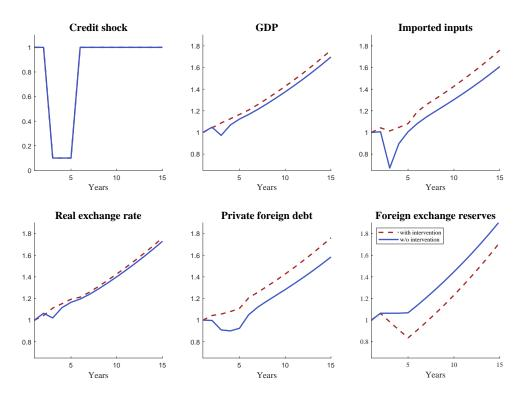


Figure 3: Intervention during crises. Notes: All the variables are normalized by their first-period value. Private net foreign debt is defined as $-B_{t+1}$. Foreign exchange reserves refer to FX_{t+1} . In all the simulations we set $\chi = 0.09$. In the model with intervention χ^{WK} is set equal to 1, while in the model without intervention χ^{WK} is set equal to 0. Details on the value of the other parameters are provided in section 5.1.

the case with no intervention, because households anticipate that the government will intervene in case of a future bad credit shock.

Notice that the crisis entails a permanent difference in the level of GDP between the two economies. This stems from the fact that in our model an economy hit by a crisis never fully recovers to its pre-crisis growth path. ²² Because of this reason, intervening during crises has a positive impact on the average growth rate of the economy.

One interesting feature of the model is that the relationship between growth and the real exchange rate depends on whether the economy is borrowing constrained or not. In fact the binding borrowing constraint reverses the negative relationship between growth and real exchange rate observed during tranquil times. This happens because to stimulate growth during crises the government has to provide loans to firms in the tradable sector. This shifts productive resources toward the tradable sector, allowing households to consume more tradable goods. At the same time, the production of non-tradable goods decreases and so the real exchange rate appreciates, creating a positive relationship between real exchange rate, use of imported inputs and growth.

 $^{^{22}}$ Cerra and Saxena (2008) provide empirical evidence showing that countries that are hit by a crisis hardly get back to their pre-crisis growth path. Since the first version of this paper was written, there has been a growing literature considering frameworks in which sudden stops in capital flows have long run effects on productivity. To cite a few examples, see Ates and Saffie (2021), Castillo-Martinez (2018) and Queralto (2020).

5 Financial liberalization and optimal management of foreign exchange reserves

In this section we use our framework to describe the impact of international reserve management on the transition from financial autarky to a regime in which foreign borrowing is allowed, but limited by the borrowing constraints (9) and (10). This experiment demonstrates the model's ability to capture, from a qualitative point of view, the pattern of growth, capital flows and reserve accumulation observed in the data.

5.1 Parameters

The model cannot be solved analytically and so we must resort to numerical simulations. In order to preserve the non-linearities present in our framework we solve the model using a global solution method.²³ The model is too simple to lend itself to a careful calibration exercise, hence we choose reasonable values for the parameters in order to illustrate the model's properties. The aim of this section is thus to provide a qualitative analysis, as opposed to a rigorous quantitative exercise.

Some parameters are chosen as it is standard in the literature. The risk aversion parameter is set at $\gamma = 2$. The interest rate at which domestic agents can borrow from foreign investors is assumed equal to R = 1.04, while the discount factor is set to $\beta = 1/R$. We choose identical labor shares in the two sectors $\alpha_T = \alpha_N = 0.65$. The share of tradable goods in consumption is set to $\omega = 0.341$ as in Durdu et al. (2009). The price of imported inputs P^M is normalized to 1 without loss of generality.

The parameters governing the financial frictions are set so that the version of the model without government intervention reproduces salient characteristics of developing countries. We set the borrowing limit κ_L equal to 0.1. This gives an average net foreign assets-to-GDP ratio of -16 percent, in the range of the values commonly observed in developing countries.²⁴ The probability of experiencing a bad credit shock is set to $1 - \rho_H = 0.1$ as in Jeanne and Rancière (2011), while the probability of exiting an episode of financial turbulence is set to $1 - \rho_L = 0.5$, following Alfaro and Kanczuk (2009). The fraction of imported inputs that has to be paid in advance ϕ is set to 0.33 to match an average working capital-to-GDP ratio of 6 percent. This is the same target as in Mendoza and Yue (2012).

To parameterize the process for the accumulation of knowledge we use the estimates provided by Coe et al. (1997). They find that the elasticity of TFP with respect to imports of machinery and equipment in developing countries is close to 0.3. They do not estimate which part of the effect can be attributed to spillovers that are not internalized by firms, so 0.3 is likely to be an upper bound for our parameter ξ . We take a pragmatic approach and set $\xi = 0.15$. The constant in the knowledge accumulation process ψ is set to 0.34, in order to match an average growth rate of 3 percent in the competitive equilibrium without government intervention.

 $^{^{23}}$ More precisely, we solve the model by iterating on the equilibrium conditions as proposed by Coleman (1990).

²⁴The precise value of κ_H does not affect the simulations, as long as it is sufficiently high so that the borrowing constraint does not bind when $\kappa_t = \kappa_H$.

Parameter	Symbol	Value
Risk aversion	γ	2
Interest rate on private borrowing	R	1.04
Discount factor	β	1/R
Labor share in output in tradable sector	α_T	0.65
Labor share in output in non-tradable sector	α_N	0.65
Share of tradable goods in consumption	ω	0.341
Price of imported inputs	P^M	1
Borrowing limit	κ_L	0.1
Probability of bad credit shock	$1 - \rho_H$	0.1
Probability of exiting bad credit shock	$1 - \rho_L$	0.5
Working capital coefficient	ϕ	0.33
Elasticity of TFP w.r.t. imported inputs	ξ	0.15
Constant in knowledge accumulation process	ψ	0.34
Interest rate on reserves	R^{FX}	1
Efficiency of government intervention during crises	θ	0.5

Table 1: Parameters

The gross interest rate paid on reserves R^{FX} is equal to 1. This gives a spread between private borrowing cost and the interest rate paid on reserves of 4 percent, in the range of the values considered by Rodrik (2006). We could not find good estimates for θ , the parameter that determines the efficiency of government intervention during crises. Hence, we somehow arbitrarily set it to 0.5. Our intuition is that our main results would not be affected by changes in the value of this parameter.

5.2 Results

We start by exploring how the foreign reserve policy affects the adjustment process of an economy that opens up to international capital flows. To capture the opening to international credit markets, we look at economies that start with no foreign debt ($B_0 = 0$) and with no reserves ($FX_0 = 0$) and we follow them during the transition to a steady state in which foreign borrowing is allowed, but constrained by conditions (9) and (10). We also assume that the economy starts in tranquil times ($\kappa_0 = \kappa_H$).

We compare two different economies. First, we look at an economy in which the government does not intervene, that is in which $\chi = \chi^{WK} = 0$. Second, we consider an economy in which the government optimally chooses the parameters governing the foreign reserve policy, χ and χ^{WK} . To compute the optimal policy we constructed grids for χ and χ^{WK} and then we searched for the combination of these two parameters that maximizes the expected lifetime utility of the representative household. Given our parametrization the optimal policy is characterized by $\chi =$ 0.09, which implies that the government devotes 9 percent of the output of tradable goods to the accumulation of reserves during each tranquil period, and $\chi^{WK} = 1$, which means that the government is willing to use up to its whole stock of reserves to intervene during crises.

We derived forecast functions that describe the transition from financial autarky to the steady state with financial liberalization using the following procedure. For each model economy we performed 100000 stochastic simulations lasting for 15 periods each, taking as initial conditions $B_0 = FX_0 = 0$ and $\kappa_0 = \kappa_H$. For each period we then averaged across all the simulations to obtain our forecast functions. Figure 4 shows the results of the experiment. To facilitate comparison, GDP, consumption of tradable goods, consumption of non-tradable goods and the real exchange rate are all expressed in percentage deviations from their first-period value in the equilibrium without government intervention.

Start by considering the solid lines, which describe the economy without government intervention. Upon opening to the international credit markets, the economy embarks in a period of accumulation of foreign debt that lasts for around five years, when the private net foreign assets-to-GDP ratio reaches its steady state value of -16 percent. The accumulation of foreign debt is the result of two forces. On the one hand, households living in an economy that is growing faster than the rest of the world, as we are implicitly assuming, have the desire to frontload their consumption stream and this pushes domestic agents to accumulate foreign debt. On the other hand, a high stock of foreign debt increases the negative impact of a bad credit shock on production of tradable goods. Because of this, domestic agents accumulate precautionary savings to self-insure against the risk of a bad credit shock and this puts a brake to the buildup of foreign debt. The counterpart to the process of debt accumulation are the high initial current account deficits, that progressively decrease until the current account-to-GDP ratio reaches its steady state value of -1 percent.

The first years following financial liberalization also see a progressive increase in the growth rate of the economy. This happens because foreign borrowing props up the consumption of tradable goods for a given amount of tradable goods produced. This gives an incentive to shift labor toward the production of non-tradable goods, which is higher during the first years after liberalization compared to its steady state value. As the economy approaches its steady state, progressively more labor is allocated to the production of tradable goods, more intermediate inputs are imported and the growth rate of the economy increases until it reaches its steady state value.

Finally, during the first years after the opening to international credit markets the probability of experiencing a binding borrowing constraint is zero, because of the low stock of initial debt. As the stock of foreign debt increases, so does the probability of entering a financial crisis.

The dashed lines refer to the economy in which the government implements the optimal policy. After the opening to the international credit markets the government starts to accumulate foreign reserves at a fast pace. In fact, in the first fifteen years after financial liberalization the reserves-to-GDP ratio passes from 0 to almost 40 percent. Afterward, the reserves-to-GDP ratio keeps growing until it reaches its steady state value of 84 percent. Because of this policy, net capital inflows are lower compared to the laissez-faire equilibrium. Indeed, in steady state the current account-to-GDP ratio in the economy with policy intervention is 5 percentage points higher than in the economy without intervention.

The economy with government intervention posts higher current account surpluses despite higher accumulation of foreign debt from the private sector. The large buildup of private debt is driven by two effects. First, as discussed in section 4, private agents take on foreign debt

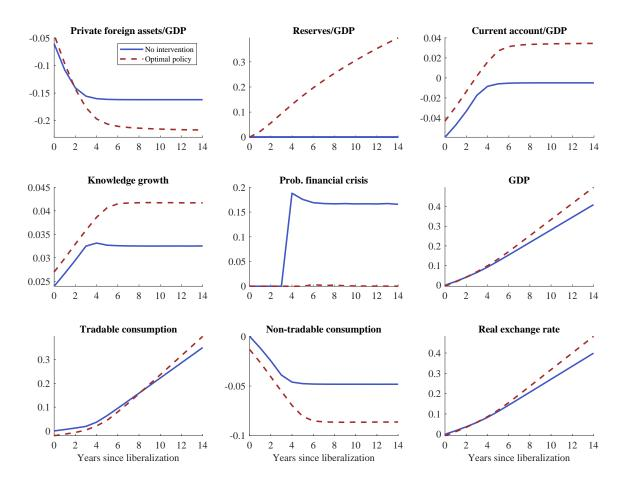


Figure 4: Impact of reserve policy. Notes: GDP, consumption of tradables, consumption of non-tradables and the real exchange rate are all expressed in percentage deviations from their first-period value in the equilibrium without government intervention.

to partly offset the impact of reserve accumulation on consumption. Second, in the economy with government intervention the incentives for private agents to build a stock of precautionary savings are weaker, because firms in the tradable sector anticipate that the government will supply working capital financing during crisis events. The result is that in steady state the private net foreign assets-to-GDP ratio is 5 percentage points lower compared to the economy without policy intervention.

Despite the reaction of private agents and because of the imperfect substitutability between private and public capital flows, the government policy succeeds in engineering a real exchange rate undervaluation that shifts productive resources out of the non-tradable sector and into the production of tradable goods.²⁵ Moreover, the government intervention during crises reduces to almost zero the probability of a financial crisis (i.e. of an episode in which the borrowing constraint (9) binds). These two effects lead to a higher use of imported inputs and to a faster growth rate

²⁵Notice that the undervaluation refers to the real exchange rate purged from the Balassa-Samuelson effect. In absolute terms, the real exchange rate in the economy with policy intervention is undervalued compared to the laissez-faire equilibrium only during the first years after liberalization. Due to faster productivity growth in the tradable sector induced by reserve accumulation, the real exchange rate in the economy with government intervention eventually becomes more appreciated than in the economy with no intervention.

of the economy compared to the equilibrium with no policy intervention. In fact, in steady state the growth rate of the stock of knowledge is 1 percent higher than under laissez-faire.

The model is thus able to replicate the negative correlation between growth and capital inflows observed in the data. Moreover, consistent with empirical evidence, the correlation is driven by the accumulation of foreign reserves from the public sector.

Figure 4 can also be used to illustrate the intuition underlying the impact on welfare of government interventions. During the first years after financial liberalization, consumption of tradable goods is lower in the economy with policy intervention compared to the laissez-faire equilibrium. This happens because the government appropriates tradable goods from the private sector to finance the accumulation of reserves. However, the government policy also leads to faster growth and this explains why from year 9 on the consumption of tradable goods becomes higher in the equilibrium with policy intervention compared to the one without intervention. Hence, the government faces a trade-off between lower consumption of tradable goods in the present, in exchange for faster growth and thus higher consumption of tradable goods in the future.

To describe the impact on welfare of different reserve management policies, we report the welfare gains that can be obtained from government intervention for an economy that undergoes financial liberalization. We compute the welfare gains of moving from the equilibrium with no intervention to a generic policy regime i as the proportional increase in consumption for all possible future histories that households living in the economy with no policy intervention must receive in order to be indifferent between remaining the no-intervention economy and switching to policy regime i. Formally, the welfare gain η is defined as

$$E_0\left[\sum_{t=0}^{\infty} \beta^t \frac{\left((1+\eta) \, C_t^n\right)^{1-\gamma}}{1-\gamma}\right] = E_0\left[\sum_{t=0}^{\infty} \beta^t \frac{(C_t^i)^{1-\gamma}}{1-\gamma}\right],$$

where the superscripts n and i denote allocations respectively in the economy with no policy intervention and under a generic policy regime i. Since we want to look at economies that start from financial autarky we set the initial states to $B_0 = 0$, $FX_0 = 0$ and $\kappa_0 = \kappa_H$.

Figure 5 presents the results of our welfare analysis by plotting the welfare gains as a function of the resources employed to accumulate reserves during tranquil times χ , for different intensities of the intervention during crises χ^{WK} .

This analysis suggests that the welfare gains may be significant. For instance, in our illustrative numerical exercise, the optimal policy delivers welfare gains above 1 percent of permanent consumption equivalent. The bulk of the welfare gains come from the ability to provide liquidity to firms during crises. This can be seen from the large welfare differences between the economy with no intervention during crises ($\chi^{WK} = 0$) and those in which the government does intervene to provide liquidity during periods of financial turbulence ($\chi^{WK} > 0$). In addition, under the welfare maximizing rule reserves are accumulated at a fast pace, since 9 percent of the output of tradable goods is devoted to the accumulation of reserves each tranquil period.

Moreover, some welfare gains can be obtained through the accumulation of foreign exchange

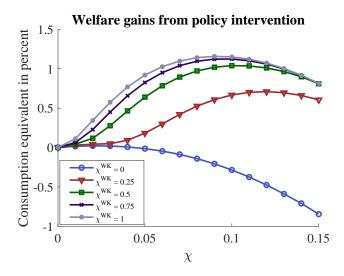


Figure 5: Welfare impact of policy interventions. Notes: χ is the fraction of tradable output devoted to reserve accumulation during tranquil times. χ^{WK} is the maximum amount of resources that the government is willing to use during crisis events, expressed as a fraction of the start-of-period stock of foreign exchange reserves.

reserves also when they cannot be used to intervene during crises. This can be seen by looking at the $\chi^{WK} = 0$ line, which reaches its maximum corresponding to a consumption equivalent of 0.02 percent when $\chi = 0.02$. Thus reserve accumulation can be a welfare enhancing policy also when reserves cannot perform their traditional role of liquidity provider during financial crises.

6 Conclusion

This paper presents a framework that it is able to reproduce two facts characterizing the international monetary system: Fast growing emerging countries i) run current account surpluses, ii) accumulate international reserves and receive net private inflows. In our framework the government uses foreign exchange reserves to internalize the growth externalities present in the tradable sector and to provide liquidity to private agents during periods of financial stress. This creates a positive link between reserve accumulation, current account surpluses and growth. Importantly, in our framework official reserves and private debt are imperfect substitutes, so that the reserve policy of the government cannot be perfectly offset through borrowing by private agents.

We use the model to compare the laissez-faire equilibrium and the optimal reserve policy in an economy that is opening to international capital flows. We find that the optimal reserve management entails a fast rate of reserve accumulation, as well as higher growth and larger current account surpluses compared to the economy with no policy intervention.

The simple framework that we propose can be extended in a number of directions to study several issues related to the international monetary system. For example, as we show in Benigno et al. (2020), extending the model to a two country framework sheds light on the impact of reserve accumulation from developing countries on global interest rates and on the country issuing the reserve currency. It would also be interesting to introduce into the model the possibility for the government to implement controls on private capital flows.²⁶ We conjecture that the imposition of barriers to private borrowing would make the impact of reserve accumulation on growth more effective. In light of this, the model could provide an explanation for the practice of imposing tight controls on capital flows characterizing many developing economies. Another interesting avenue of research would be to consider alternative financing schemes for reserve accumulation: allowing for distortionary financing would entail a further cost of the reserve accumulation policy that might limit its effectiveness and benefits.²⁷

 $^{^{26}}$ In a recent paper, Arce et al. (2019) provide a model in which foreign exchange reserves interact with capital controls.

²⁷See Sosa-Padilla and Sturzenegger (2021) for some recent work along these lines.

References

- Aghion, P. and P. Howitt (1992) "A Model of Growth Through Creative Destruction," *Econometrica*, Vol. 60, No. 2, pp. 323–351.
- Aghion, Philippe, Diego Comin, Peter Howitt, and Isabel Tecu (2016) "When does domestic savings matter for economic growth?" *IMF Economic Review*, Vol. 64, No. 3, pp. 381–407.
- Aguiar, M. and M. Amador (2011) "Growth in the Shadow of Expropriation," The Quarterly Journal of Economics, Vol. 126, No. 2, pp. 651–697.
- Aizenman, J. and J. Lee (2007) "International Reserves: Precautionary versus Mercantilist Views, Theory and Evidence," Open Economies Review, Vol. 18, No. 2, pp. 191–214.
- Alfaro, L. and F. Kanczuk (2009) "Optimal Reserve Management and Sovereign Debt," Journal of International Economics, Vol. 77, No. 1, pp. 23–36.
- Alfaro, Laura, Sebnem Kalemli-Ozcan, and Vadym Volosovych (2014) "Sovereigns, upstream capital flows, and global imbalances," *Journal of the European Economic Association*, Vol. 12, No. 5, pp. 1240–1284.
- Amiti, M. and J. Konings (2007) "Trade Liberalization, Intermediate Inputs, and Productivity: Evidence from Indonesia," *The American Economic Review*, Vol. 97, No. 5, pp. 1611–1638.
- Angeletos, G.M. and V. Panousi (2011) "Financial Integration, Entrepreneurial Risk and Global Dynamics," *Journal of Economic Theory*, Vol. 146, No. 3, pp. 863–896.
- Arce, Fernando, Julien Bengui, and Javier Bianchi (2019) "A macroprudential theory of foreign reserve accumulation," Technical report, National Bureau of Economic Research.
- Arrow, K.J. (1962) "The Economic Implications of Learning by Doing," The review of economic studies, Vol. 29, No. 3, pp. 155–173.
- Ates, Sina T and Felipe E Saffie (2021) "Fewer but better: Sudden stops, firm entry, and financial selection," American Economic Journal: Macroeconomics, Vol. 13, No. 3, pp. 304–56.
- Bacchetta, Philippe, Kenza Benhima, and Yannick Kalantzis (2013) "Capital controls with international reserve accumulation: Can this be optimal?" American Economic Journal: Macroeconomics, Vol. 5, No. 3, pp. 229–62.
- Benigno, G., L. Fornaro, and M. Wolf (2020) "The Global Financial Resource Curse," CREi working paper.
- Bianchi, Javier, Juan Carlos Hatchondo, and Leonardo Martinez (2018) "International reserves and rollover risk," *American Economic Review*, Vol. 108, No. 9, pp. 2629–70.

- Blalock, G. and P.J. Gertler (2004) "Learning from Exporting Revisited in a Less Developed Setting," *Journal of Development Economics*, Vol. 75, No. 2, pp. 397–416.
- Bloom, Nicholas, Mark Schankerman, and John Van Reenen (2013) "Identifying technology spillovers and product market rivalry," *Econometrica*, Vol. 81, No. 4, pp. 1347–1393.
- Branson, W.H. and D. Henderson (1985) "The Specification and Influence of Assets Markets," Handbook of International Economics, pp. 749–806.
- Broner, Fernando, Tatiana Didier, Aitor Erce, and Sergio L Schmukler (2013) "Gross capital flows: Dynamics and crises," *Journal of monetary economics*, Vol. 60, No. 1, pp. 113–133.
- Broner, Fernando and Jaume Ventura (2016) "Rethinking the effects of financial globalization," *The quarterly journal of economics*, Vol. 131, No. 3, pp. 1497–1542.
- Castillo-Martinez, Laura (2018) "Sudden stops, productivity and the exchange rate," *LSE* manuscript.
- Cerra, V. and S.C. Saxena (2008) "Growth Dynamics: the Myth of Economic Recovery," *The American Economic Review*, Vol. 98, No. 1, pp. 439–457.
- Chauffour, J.P. and T. Farole (2009) "Trade finance in crisis: market adjustment or market failure?," World Bank Policy Research Working Paper No. 5003.
- Coe, D.T., E. Helpman, and A.W. Hoffmaister (1997) "North-South R&D Spillovers," The Economic Journal, Vol. 107, No. 440, pp. 134–149.
- Coleman, W. J. (1990) "Solving the Stochastic Growth Model by Policy-Function Iteration," Journal of Business and Economic Statistics, Vol. 8, No. 1, pp. 27–29.
- Dominguez, K.M.E., Y. Hashimoto, and T. Ito (2012) "International reserves and the global financial crisis," *Journal of International Economics*, Vol. 88, No. 2, pp. 388–406.
- Dooley, M.P., D. Folkerts-Landau, and P. Garber (2003) "An Essay on the Revived Bretton Woods System," NBER Working Paper No. 9971.
- Durdu, C.B., E.G. Mendoza, and M.E. Terrones (2009) "Precautionary Demand for Foreign Assets in Sudden Stop Economies: An Assessment of the New Mercantilism," *Journal of Development Economics*, Vol. 89, No. 2, pp. 194–209.
- Gertler, M. and P. Karadi (2011) "A Model of Unconventional Monetary Policy," Journal of Monetary Economics, Vol. 58, No. 1, pp. 17–34.
- Ghosh, A., J.D. Ostry, and C. Tsangarides (2012) "Shifting Motives: Explaining the Buildup in Official Reserves in Emerging Markets since the 1980s," IMF Working Paper.

- Gourinchas, Pierre-Olivier and Olivier Jeanne (2013) "Capital flows to developing countries: The allocation puzzle," *Review of Economic Studies*, Vol. 80, No. 4, pp. 1484–1515.
- Grossman, G.M. and E. Helpman (1991) Innovation and Growth in the Global Economy: MIT press.
- Jeanne, O. and R. Rancière (2011) "The Optimal Level of International Reserves For Emerging Market Countries: A New Formula and Some Applications," *The Economic Journal*, Vol. 121, No. 555, pp. 905–930.
- Keller, W. (2004) "International Technology Diffusion," Journal of Economic Literature, Vol. 42, No. 3, pp. 752–782.
- Klenow, P.J. and A. Rodriguez-Clare (2005) "Externalities and Growth," Handbook of economic growth, Vol. 1, pp. 817–861.
- Korinek, Anton and Luis Serven (2016) "Undervaluation through foreign reserve accumulation: Static losses, dynamic gains," *Journal of International Money and Finance*, Vol. 64, pp. 104– 136.
- Kouri, P.J.K. (1981) "Balance of Payments and the Foreign Exchange Market: A Dynamic Partial Equilibrium Model," NBER Working Paper No. 644.
- Krugman, P. (1987) "The Narrow Moving Band, the Dutch Disease, and the Competitive Consequences of Mrs. Thatcher: Notes on Trade in the Presence of Dynamic Scale Economies," *Journal of development Economics*, Vol. 27, No. 1-2, pp. 41–55.
- Mendoza, E.G. (2010) "Sudden Stops, Financial Crises, and Leverage," The American Economic Review, Vol. 100, No. 5, pp. 1941–1966.
- Mendoza, Enrique G and Vivian Z Yue (2012) "A general equilibrium model of sovereign default and business cycles," *The Quarterly Journal of Economics*, Vol. 127, No. 2, pp. 889–946.
- Park, A., D. Yang, X. Shi, and Y. Jiang (2010) "Exporting and Firm Performance: Chinese Exporters and the Asian Financial Crisis," *The Review of Economics and Statistics*, Vol. 92, No. 4, pp. 822–842.
- Prasad, E.S., R.G. Rajan, and A. Subramanian (2007) "Foreign Capital and Economic Growth," NBER Working Paper No. 13619.
- Queralto, Albert (2020) "A model of slow recoveries from financial crises," Journal of Monetary Economics, Vol. 114, pp. 1–25.
- Rajan, R.G. and A. Subramanian (2011) "Aid, Dutch disease, and manufacturing growth," Journal of Development Economics, Vol. 94, No. 1, pp. 106–118.

- Rodrik, D. (2006) "The Social Cost of Foreign Exchange Reserves," International Economic Journal, Vol. 20, No. 3, pp. 253–266.
- (2008) "The Real Exchange Rate and Economic Growth," *Brookings Papers on Economic Activity*, pp. 365–412.
- Rodrik, Dani (2013) "Unconditional convergence in manufacturing," The Quarterly Journal of Economics, Vol. 128, No. 1, pp. 165–204.
- Romer, P.M. (1986) "Increasing Returns and Long-Run Growth," The Journal of Political Economy, Vol. 94, No. 5, pp. 1002–1037.
- (1990) "Endogenous Technological Change," Journal of Political Economy, Vol. 98, No. 5, pp. 71–78.
- Ronci, M.V. and J.Y. Wang (2006) Access to trade finance in times of crisis: International Monetary Fund.
- Sandri, Damiano (2014) "Growth and capital flows with risky entrepreneurship," American Economic Journal: Macroeconomics, Vol. 6, No. 3, pp. 102–23.
- Sosa-Padilla, César and Federico Sturzenegger (2021) "Does It Matter How Central Banks Accumulate Reserves? Evidence from Sovereign Spreads," Technical report, National Bureau of Economic Research.
- Young, A. (1991) "Learning by Doing and the Dynamic Effects of International Trade," The Quarterly Journal of Economics, Vol. 106, No. 2, pp. 369–405.

Appendix

A Social planner allocation

In this appendix we formally characterize the social planner allocation. The social planner chooses $\{C_t^N, C_t^T, L_t^T, L_t^N, M_t, B_{t+1}, FX_{t+1}, D_t\}_{t=0}^{\infty}$ to maximize households' expected utility (1), subject to the economy-wide resource constraints (25), (26) and (27), the borrowing constraint (9), the two constraints on reserve management (21) and (22) and the law of motion for the stock of knowledge (17).²⁸ The first order conditions of the planner's problem can be written as

$$(1-\omega)\frac{C_t^{1-\gamma}}{C_t^N} = \lambda_t^N,$$

$$\omega\frac{C_t^{1-\gamma}}{C_t^T} = \lambda_t^{SP}$$

$$\alpha_N \left(1 - L_t^T\right)^{\alpha_N - 1} \lambda_t^N = \alpha_T A_t X_t^{\alpha_T} L_t^{\alpha_T - 1} M_t^{1-\alpha_T} \lambda_t^{SP}$$

$$P^M \left(1 + \phi \frac{\mu_t^{SP}}{\lambda_t^{SP}}\right) = (1 - \alpha_T) \frac{Y_t^T}{M_t}$$

$$+ \beta \xi \left(\frac{X_t}{M_t}\right)^{1-\xi} E_t \left(\frac{\lambda_{t+1}^{SP}}{\lambda_t^{SP}} \left(\alpha_T \frac{Y_{t+1}^T}{X_{t+1}} + \kappa_{t+1} \frac{\mu_{t+1}^{SP}}{\lambda_{t+1}^{SP}}\right)\right) \qquad (A.1)$$

$$\lambda_t^{SP} = \beta R \left(\lambda_{t+1}^{SP} + \mu_{t+1}^{SP}\right) \qquad (A.2)$$

$$\lambda_t^{SP} = \beta R^{FX} \left(\lambda_{t+1}^{SP} + \mu_{t+1}^{FX} \right) + \nu_t \tag{A.3}$$

$$\mu_t^{SP} = \frac{\mu_t^{FX}}{1-\theta} + \frac{\theta}{1-\theta} \lambda_t^{SP}, \tag{A.4}$$

plus the complementary slackness conditions for the inequality constraints. λ_t^N , λ_t^{SP} , μ_t^{SP} , ν_t and μ_t^{FX} are the Lagrange multipliers respectively on constraints (25), (26), (9), (21) and (22).

Combining equations (A.2), (A.3) and (A.4) gives

$$\beta R \left(\lambda_{t+1}^{SP} + \mu_{t+1}^{SP} \right) = \beta R^{FX} \left(1 - \theta \right) \left(\lambda_{t+1}^{SP} + \mu_{t+1}^{SP} \right) + \nu_t.$$

This expression has strong implications for the social planner's management of foreign reserves. Start by assuming that $R^{FX} < R$. Then the equation above implies that $FX_t = 0$ for each t > 0. This means that if the return on foreign reserves is less than the return on foreign bonds the social planner chooses to hold a zero amount of reserves during each period. If the social planner starts with a positive amount of reserves she may use them to finance the purchase of imported inputs during the initial period, but she will choose to hold no reserves from period 1 on.

Now consider the case $R^{FX} = R$, so that the return on the two assets is equalized. If $\theta = 0$, then it is easy to see that B_t and FX_t become perfect substitutes and that the planner cares only

 $^{^{28}}$ For reasons discussed in the main text, the borrowing constraint (10) is never binding in the planner allocation.

about the economy's net foreign asset position $B_t + FX_t$ and not about its composition between private bonds and reserves. If $\theta > 0$, that is if using reserves during crises is costly, the two assets cease to be perfect substitutes, but the planner is again indifferent about the composition of foreign assets as long as the foreign assets position allows her to set $D_t = 0$ for each t > 0. In any case, also when $R^{FX} = R$, setting $FX_{t+1} = 0$ in every period does not prevent the planner from reaching the first best allocation.²⁹

Indeed, the social planner allocation is characterized by the same equations as the competitive equilibrium in which $FX_t = D_t = 0$ is imposed in every t > 0.30 The only exception concerns the optimality condition for imported inputs, which is replaced by equation (A.1). This happens because the social planner internalizes the impact of imported inputs on the stock of knowledge, while atomistic agents don't.

 $^{^{29}}$ Again, the social planner might use reserves to provide working capital loans during period 0 if it starts with a positive amount of reserves.

³⁰One can check that if $D_t = 0$ for all t > 0, then the intertemporal borrowing constraint (10) does not bind in the competitive equilibrium.